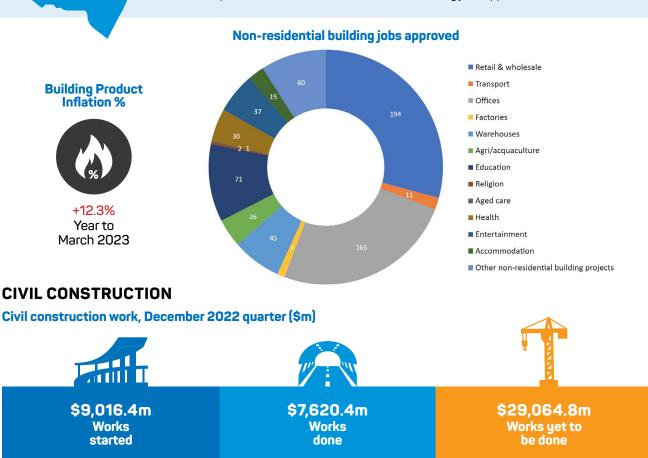
MAY 2023 BUILDING & CONSTRUCTION NEW SOUTH WALES

NON-RESIDENTIAL BUILDING

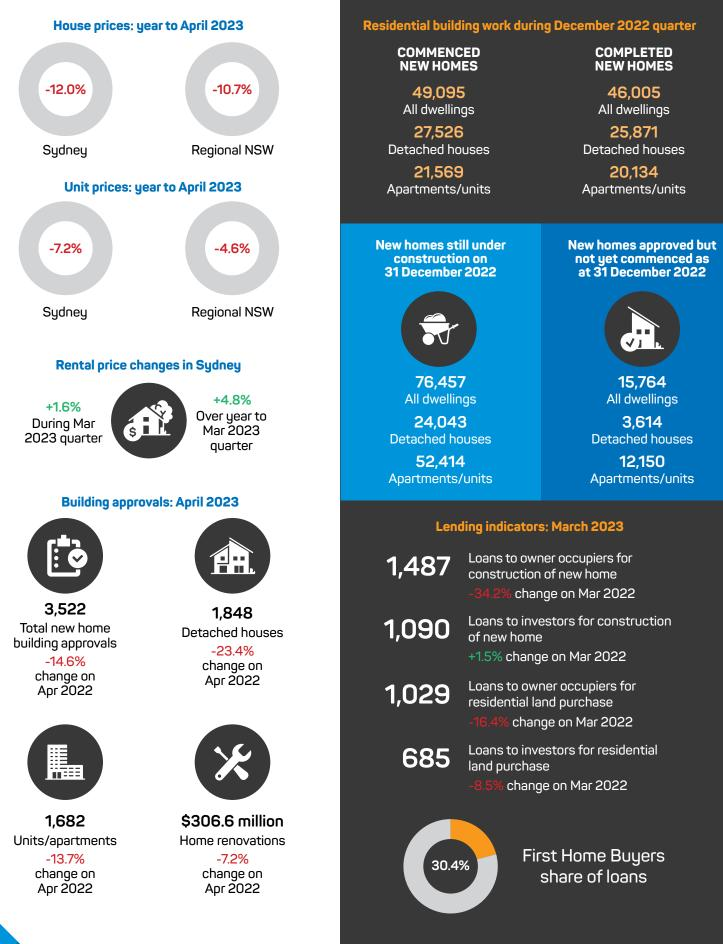
664 non-residential building jobs valued at \$1,782.0 million were approved in NSW.
\$2,683,767 average value of non-residential building jobs approved.
22.9% public sector share of non-residential building jobs approved.

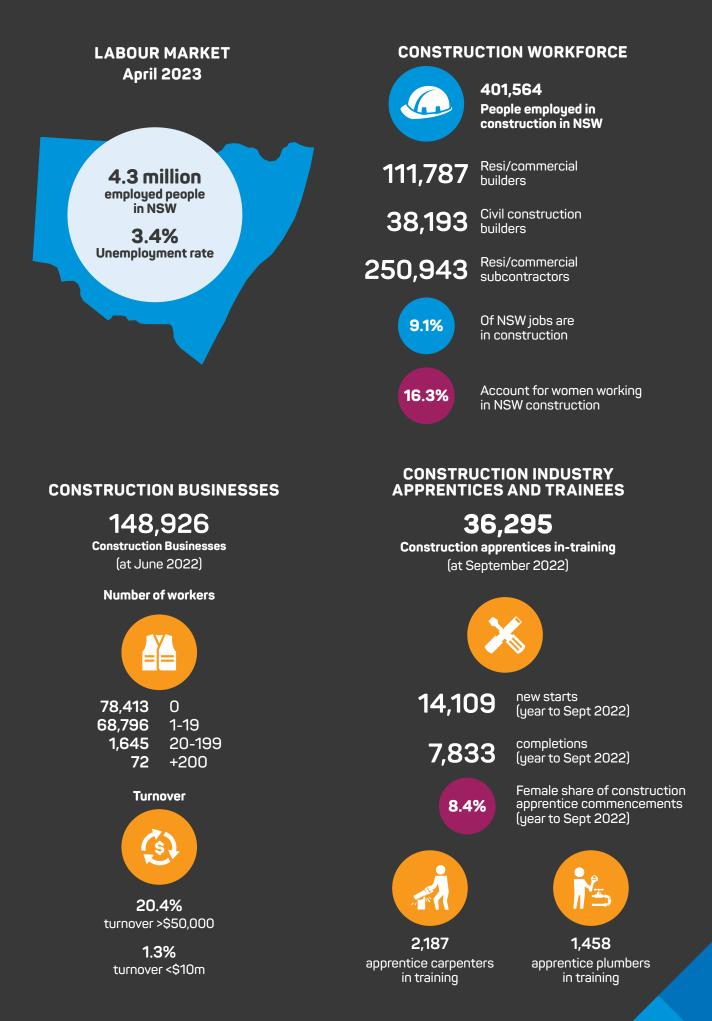


Civil works by activity, December 2022 quarter (\$m)

	Started	Done	To be done
Bridges, railways and harbours	\$2,053.5	\$1,050.7	\$6,627.8
Roads, highways and subdivisions	\$2,710.9	\$1,876.6	\$9,437.5
Water storage and supply, sewerage and drainage	\$463.7	\$352.7	\$922.8
Electricity generation, transmission and distribution incl pipelines	\$1,441.3	\$1,648.7	\$7,165.8
Telecommunications	\$615.3	\$560.8	\$211.4
Heavy industry	\$569.5	\$523.7	\$3,596.8
Recreation & other	\$1,162.1	\$1,607.2	\$1,102.8
TOTAL	\$9,016.4	\$7,620.4	\$29,064.8

RESIDENTIAL BUILDING





Master Builders Australia | Building & Construction NSW | May 2023